# CS1W-ETN21

CSM CS1W-FTN21 DS F 5 1

# Organically Connect the Production Site and Management

 Select the required communications services according to application needs to flexibly integrate PLCs with an Ethernet information network.

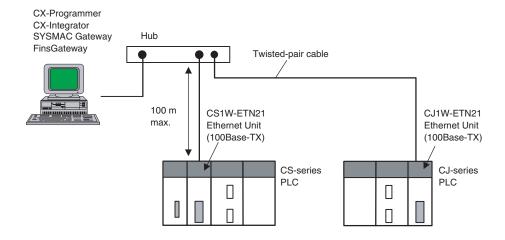


CS1W-ETN21

## **Features**

- Use Ethernet to implement various communications protocols.
- Implement FINS message communications using UDP/IP or TCP/IP with a user application on a host computer or with Support Software, such as the CX-Programmer.
- Use the clock on an SNTP server to automatically adjust the clocks in the PLCs connected to the Ethernet network. (An SNTP server is required separately.)
- An FTP server is built in, so files can be used to transfer PLC data between network PLCs and workstations or personal computers with an FTP client.
- Email can be used to send commands to the PLCs, or triggers can be set so that the PLCs will send PLC data or Ethernet Unit status to a host computer.
- The standard UDP/IP and TCP/IP protocols are supported to enable communications with a wide range of devices, workstations, personal computers, and Ethernet modules from other manufacturers.
- The SMTP/POP3/SNTP servers enable the use of host names instead of IP addresses. (A DNS server is required separately.)

## **System Configuration**



# **Ordering Information**

#### • International Standards

- The standards are abbreviated as follows: U: UL, U1: UL (Class I Division 2 Products for Hazardous Locations), C: CSA, UC: cULus, UC1: cULus (Class I Division 2 Products for Hazardous Locations), CU: cUL, N: NK, L: Lloyd, and CE: EC Directives.
- Contact your OMRON representative for further details and applicable conditions for these standards.

## **Ethernet Unit**

|                     | Product        |                       | Specifications   |                  |                       |                      | No. of consumption (A) |                |            |                  |
|---------------------|----------------|-----------------------|--|------------------|-----------------------|----------------------|------------------------|----------------|------------|------------------|
| Unit type           | Name           | Communi cations cable | Communications functions   | Duplexing        | Units per<br>CPU Unit | numbers<br>allocated | 5 V<br>system          | 26 V<br>system | Model      | Standards        |
| CS1 CPU<br>Bus Unit | Ethernet Units | 100BASE-<br>TX Cable  | FINS communications service (TCP/IP and UDP/IP), FTP server function, socket service, mail send service, mail send service, mail reception (remote command reception), auto-adjustment of PLC's internal clock, and server host name specification | Not<br>supported | 4 Units               | 1                    | 0.38                   | -              | CS1W-ETN21 | UC1, N, L,<br>CE |

Note: There is no accessory for the CS-series Ethernet Unit.

## **Industrial Switching Hubs**

|                |            | Specifications   |             |                   |  | Current            |          |           |
|----------------|------------|--|-------------|-------------------|--|--------------------|----------|-----------|
| Product name   | Appearance | Functions  | No. of pors | Failure detection | Accessories  | consumption<br>(A) | Model    | Standards |
|                |            | Quality of Service (QoS):  | 3           | No                | Power supply connector   | 0.22               | W4S1-03B | UC, CE    |
| Industrial     |            | EtherNet/IP control data priority Failure detection: Broadcast storm and LSI error detection 10/100BASE-TX, Auto-Negotiation | 5           | No                |  | 0.22               | W4S1-05B |           |
| Switching Hubs |            |  | 5           | Yes               | <ul><li>Power supply<br/>connector</li><li>Connector<br/>for informing<br/>error</li></ul> | 0.22               | W4S1-05C | CE        |

## **Recommended Network Devices**

The following products are recommended for use with the Ethernet Unit.

| Part                         | Maker           | Model number        | Specifications   |  |  |  |  |
|------------------------------|-----------------|---------------------|--|--|--|--|--|
| Hub                          | 100BASE-TX      | 100BASE-TX          |  |  |  |  |  |
| пир                          | PHOENIX CONTACT | SWITCH 5TX          | 10/100 Mbit/s 5-port hub   |  |  |  |  |
|                              | 100BASE-TX      |                     |  |  |  |  |  |
|                              | Fujikura        | F-LINK-E 0.5mm × 4P | STP (shielded twisted-pair) cable: Category 5, 5e Note: Impedance is limited to 100 $\Omega$ .       |  |  |  |  |
|                              | Fujikura        | CTP-LAN5 0.5mm × 4P | UTP (unshielded twisted-pair) cable: Category 5, 5e  |  |  |  |  |
| Twisted-pair cable           | 10BASE-T        |                     |  |  |  |  |  |
|                              | Fujikura        | F-LINK-E 0.5mm × 4P | STP (shielded twisted-pair) cable: Category 3, 4, 5, 5e Note: Impedance is limited to 100 $\Omega$ . |  |  |  |  |
|                              | Fujikura        | CTP-LAN5 0.5mm × 4P | UTP (unshielded twisted-pair) cable: Category 3, 4, 5, 5e  |  |  |  |  |
|                              | STP Plug        |                     |  |  |  |  |  |
| Connectors<br>(Modular plug) | Panduit Corp    | MPS588              | -  |  |  |  |  |
|                              | UTP Plug        |                     |  |  |  |  |  |
|                              | Panduit Corp    | MP588-C             | -  |  |  |  |  |

# **Mountable Racks**

| Model      | CS1 System |             |                    |         |                               | CS1D System   |     |          |            |       |                |
|------------|------------|-------------|--------------------|---------|-------------------------------|---------------|-----|----------|------------|-------|----------------|
|            | СРИ        | Rack        | distance Expansion |         | SYSBUS<br>Remote<br>I/O Slave | Remote HE     |     | CPU Rack |            |       | nsion<br>plane |
|            | CS1\       | N-BC        | CS1                | CS1W-BI |                               | I/O Rack      |     | CS1D-BC  |            | CS1   | D-BI           |
|            | □□3        | □□2         | □□3                | □□2     |                               |               | 052 | 042D     | 082S       | 092   | 082D           |
| CS1W-ETN21 |            | 4 Units (pe | er CPU Unit)       |         | Not supported                 | Not supported |     | 4 Unit   | s (per CPL | Unit) |                |

# **Ethernet Units Specifications**

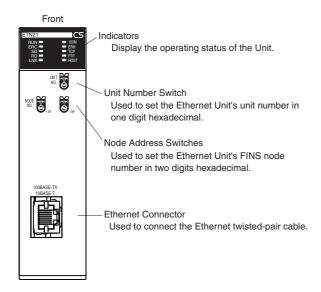
|                            | Item                          | Spe   | ecifications  |  |  |  |  |
|----------------------------|-------------------------------|---|---|--|--|--|--|
| Model number               |                               | CS1W-ETN21  |   |  |  |  |  |
| Туре                       |                               | 100Base-TX (Can be used as 10Base-T)  |   |  |  |  |  |
| Applicable PLC             | s                             | CS-series PLCs  |   |  |  |  |  |
| Unit classificati          | on                            | CS-series CPU Bus Unit  |   |  |  |  |  |
| Mounting locati            | ion                           | CPU Rack or Expansion Rack  |   |  |  |  |  |
| Number of Unit             | s that can be mounted         | 4 max. (including Expansion Racks)  |   |  |  |  |  |
|                            | Media access method           | CSMA/CD   |   |  |  |  |  |
|                            | Modulation method             | Baseband  |   |  |  |  |  |
|                            | Transmission paths            | Star form   |   |  |  |  |  |
|                            | Baud rate                     | 100 Mbit/s (100Base-TX)   | 10 Mbit/s (10Base-TX)   |  |  |  |  |
| Transfer specifications    | Transmission media            | Unshielded twisted-pair (UDP) cable Categories: 5, 5e Shielded twisted-pair (STP) cable Categories: 100 $\Omega$ at 5, 5e | Unshielded twisted-pair (UDP) cable<br>Categories: 3, 4, 5, 5e<br>Shielded twisted-pair (STP) cable<br>Categories: 100 Ω at 3, 4, 5, 5e |  |  |  |  |
|                            | Transmission distance         | 100 m (distance between hub and node)   |   |  |  |  |  |
|                            | Number of cascade connections | No restrictions if switching hubs are used.   |   |  |  |  |  |
| Current consumption (Unit) |                               | 380 mA max. at 5 V DC   |   |  |  |  |  |
| Weight                     |                               | 200 g max.  |   |  |  |  |  |
| Dimensions                 |                               | 35 × 130 × 101 mm (W × H × D)   |   |  |  |  |  |
| Other general s            | pecifications                 | Other specifications conform to the general specific  | ications of the CS-series.  |  |  |  |  |

# **Communications Specifications**

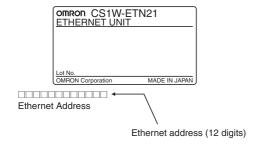
|                      | Item                                   | Ethernet Unit  |  |  |  |  |
|----------------------|--|--|--|--|--|--|
| Model number         |  | CS1W-ETN21   |  |  |  |  |
| Physical layer       |  | 100BASE-TX, 10BASE-T   |  |  |  |  |
| Number of nodes o    | n FINS network                         | 254  |  |  |  |  |
| Server specification | 1                                      | Specification by IP address or host name specifications (DNS client function)                                    |  |  |  |  |
|                      | FINS communications service            | FINS/UDP<br>FINS/TCP   |  |  |  |  |
|                      | FTP server function                    | The CPU Unit's file memory (Memory Card or EM file memory) can be read/written.                                  |  |  |  |  |
|                      | Automatic clock information adjustment | The CPU Unit's internal clock data can be automatically adjusted to the clock data received from the SNTP server |  |  |  |  |
|                      | Web functions                          | The Unit settings can be made and status can be read from the Web browser using the Web server.                  |  |  |  |  |
|                      | Mail functions                         | Mail send functions Mail receive functions   |  |  |  |  |
|                      | Socket service function                | TCP socket services UDP socket services  |  |  |  |  |
|                      |  | RESET  |  |  |  |  |
|                      |  | CONTROLLER DATA READ   |  |  |  |  |
|                      |  | CONTROLLER STATUS READ   |  |  |  |  |
|                      |  | ECHOBACK TEST  |  |  |  |  |
|                      |  | BROADCAST TEST (READ RESULTS)  |  |  |  |  |
|                      |  | BROADCAST TEST (SEND TEST DATA)  |  |  |  |  |
|                      |  | ERROR LOG READ   |  |  |  |  |
|                      |  | ERROR LOG CLEAR  |  |  |  |  |
|                      |  | REQUEST TO OPEN UDP SOCKET   |  |  |  |  |
| Communications       |  | REQUEST TO RECEIVE UDP SOCKET  |  |  |  |  |
| service              |  | REQUEST TO SEND UDP SOCKET   |  |  |  |  |
|                      |  | REQUEST TO CLOSE UDP SOCKET  |  |  |  |  |
|                      |  | REQUEST TO OPEN TCP SOCKET (PASSIVE)   |  |  |  |  |
|                      |  | REQUEST TO OPEN TCP SOCKET (ACTIVE)  |  |  |  |  |
|                      | FINS commands                          | REQUEST TO RECEIVE TCP SOCKET  |  |  |  |  |
|                      |  | REQUEST TO SEND TCP SOCKET   |  |  |  |  |
|                      |  | REQUEST TO CLOSE TCP SOCKET  |  |  |  |  |
|                      |  | EXECUTE PING COMMAND   |  |  |  |  |
|                      |  | REQUEST TO CHANGE REMOTE NODE FOR FINS/TCP CONNECTION  |  |  |  |  |
|                      |  | REQUEST TO READ STATUS FOR FINS/TCP CONNECTION   |  |  |  |  |
|                      |  | IP ADDRESS TABLE WRITE   |  |  |  |  |
|                      |  | IP ADDRESS WRITE   |  |  |  |  |
|                      |  | IP ADDRESS TABLE READ  |  |  |  |  |
|                      |  | IP ROUTING TABLE READ  |  |  |  |  |
|                      |  | PROTOCOL STATUS READ   |  |  |  |  |
|                      |  | MEMORY STATUS READ   |  |  |  |  |
|                      |  | SOCKET STATUS READ   |  |  |  |  |
|                      |  | ADDRESS DATA READ  |  |  |  |  |
|                      |  | IP ADDRESS READ  |  |  |  |  |

## **External Interface**

## CS1W-ETN21



Each communications device connected to the Ethernet network is allocated a unique Ethernet address. For the Ethernet Unit, this Ethernet address is shown on the right side of the Unit as a 12-digit hexadecimal number.



## **Ethernet Connectors**

The following standards and specifications apply to the connectors for the Ethernet twisted-pair cable.

• Electrical specifications: Conforming to IEEE802.3 standards.

 Connector structure: RJ45 8-pin Modular Connector (conforming to ISO 8877)



| Connector pin | Signal name         | Abbr. | Signal direction |
|---------------|---------------------|-------|------------------|
| 1             | Transmission data + | TD+   | Output           |
| 2             | Transmission data – | TD-   | Output           |
| 3             | Reception data +    | RD+   | Input            |
| 4             | Not used.           | -     | -                |
| 5             | Not used.           | -     | -                |
| 6             | Reception data –    | RD-   | Input            |
| 7             | Not used.           | -     | -                |
| 8             | Not used.           | -     | -                |
| Hood          | Frame ground        | FG    | -                |

# **Unit Version Upgrade Information**

## **Unit Version 1.3**

| Upgrade  | Details  |  |
|--|--|--|
| Web function added   | The unit settings and status monitoring for the Ethernet Unit can be easily performed from a Web browser.    |  |
| Function prohibiting access using FINS/<br>UDP from nodes with dynamically changed<br>IP addresses | Access to change the remote IP address from a node using FINS/UDP can be prohibited (IP address protection). |  |

## **Unit Version 1.4**

| Upgrade   | Details  |
|---|--|
| ETN11-compatible mode added to the ETN21 settings for FINS/UDP. | A mode compatible with the CS1W-ETN11/CJ1W-ETN11 was added in the operating specifications for FINS/UDP messages sent from a different UDP port number than the FINS/UDP port number set in the Ethernet Unit. |

## **Unit Version 1.5**

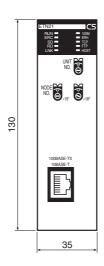
| Upgrade  | Details  |
|--|--|
| CIDR function added to subnet mask settings                  | An option setting was added to the subnet mask settings to enable CIDR.<br>Enabling CIDR allows you to use classless IP addresses in the subnet mask setting.  |
| High-speed option added for socket service                   | This option can be set to improve communications performance for the socket service that is implemented by manipulating dedicated control bits. The performance is the same as the previous version if this option is not set. |
| Linger option added to socket options for TCP open requests. | A linger option can now be set in the options for passive or active TCP open requests.   |

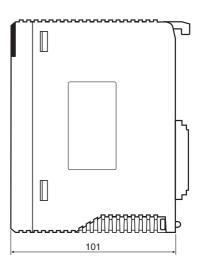
**Note:** CX-Programmer version 8.2 or higher is required for unit version 1.5 functions.

Dimensions (Unit: mm)

## CS1W-ETN21







# **Related Manuals**

| Man.No. | Model  | Name  | Contents  |
|---------|--|---|---|
| W420    | CS1W-ETN21<br>CJ1W-ETN21   | Ethernet Units Operation<br>Manual<br>Construction of Networks                    | Provides information on operating and installing 100Base-TX Ethernet Units, including details on basic settings and FINS communications.  Refer to the Communications Commands Reference Manual (W342) for details on FINS commands that can be sent to CS-series and CJ-series CPU Units when using the FINS communications service. |
| W421    | CS1W-ETN21<br>CJ1W-ETN21   | Ethernet Units Operation<br>Manual<br>Construction of Applications                | Provides information on constructing host applications for 100Base-TX Ethernet Units, including functions for sending/receiving mail, socket service, automatic clock adjustment, FTP server functions, and FINS communications.  |
| W342    | CS1G/H-CPU H CS1G/H-CPU H CS1D-CPU H CS1D-CPU S CJ1M-CPU CS CJ1M-CPU CS CS1W-SCU21-V1 CS1W-SCB21-V1/41-V1 CJ1G-H-CPU H CJ1G-CPU CC CJ1W-SCU21-V1/41-V1 | Communications<br>Commands Reference<br>Manual                                    | Describes the C-series (Host Link) and FINS communications commands used when sending communications commands to CS-series and CJ-series CPU Units.   |
| W463    | CXONE-AL C-V AL D-V  | CX-One Setup Manual   | Describes operating procedures for the CX-One FA Integrated Tool Package. Refer to this manual for operating procedures for the CX-One FA Integrated Tool Package.  |
| W464    | CXONE-AL C-V CXONE-AL C-V  | CS/CJ/CP/NSJ-series CX-Integrator Network Configuration Software Operation Manual | Describes the operating procedures for the CX-Integrator.   |

## Terms and Conditions Agreement

#### Read and understand this catalog.

Please read and understand this catalog before purchasing the products. Please consult your OMRON representative if you have any questions or comments.

## Warranties.

- (a) Exclusive Warranty. Omron's exclusive warranty is that the Products will be free from defects in materials and workmanship for a period of twelve months from the date of sale by Omron (or such other period expressed in writing by Omron). Omron disclaims all other warranties, express or implied.
- (b) Limitations. OMRON MAKES NO WARRANTY OR REPRESENTATION, EXPRESS OR IMPLIED, ABOUT NON-INFRINGEMENT, MERCHANTABILITY OR FITNESS FOR A PARTICULAR PURPOSE OF THE PRODUCTS. BUYER ACKNOWLEDGES THAT IT ALONE HAS DETERMINED THAT THE

PRODUCTS WILL SUITABLY MEET THE REQUIREMENTS OF THEIR INTENDED USE.

Omron further disclaims all warranties and responsibility of any type for claims or expenses based on infringement by the Products or otherwise of any intellectual property right. (c) Buyer Remedy. Omron's sole obligation hereunder shall be, at Omron's election, to (i) replace (in the form originally shipped with Buyer responsible for labor charges for removal or replacement thereof) the non-complying Product, (ii) repair the non-complying Product, or (iii) repay or credit Buyer an amount equal to the purchase price of the non-complying Product; provided that in no event shall Omron be responsible for warranty, repair, indemnity or any other claims or expenses regarding the Products unless Omron's analysis confirms that the Products were properly handled, stored, installed and maintained and not subject to contamination, abuse, misuse or inappropriate modification. Return of any Products by Buyer must be approved in writing by Omron before shipment. Omron Companies shall not be liable for the suitability or unsuitability or the results from the use of Products in combination with any electrical or electronic components, circuits, system assemblies or any other materials or substances or environments. Any advice, recommendations or information given orally or in writing, are not to be construed as an amendment or addition to the above warranty.

See http://www.omron.com/global/ or contact your Omron representative for published information.

## Limitation on Liability; Etc.

OMRON COMPANIES SHALL NOT BE LIABLE FOR SPECIAL, INDIRECT, INCIDENTAL, OR CONSEQUENTIAL DAMAGES, LOSS OF PROFITS OR PRODUCTION OR COMMERCIAL LOSS IN ANY WAY CONNECTED WITH THE PRODUCTS, WHETHER SUCH CLAIM IS BASED IN CONTRACT, WARRANTY, NEGLIGENCE OR STRICT LIABILITY.

Further, in no event shall liability of Omron Companies exceed the individual price of the Product on which liability is asserted.

## Suitability of Use.

Omron Companies shall not be responsible for conformity with any standards, codes or regulations which apply to the combination of the Product in the Buyer's application or use of the Product. At Buyer's request, Omron will provide applicable third party certification documents identifying ratings and limitations of use which apply to the Product. This information by itself is not sufficient for a complete determination of the suitability of the Product in combination with the end product, machine, system, or other application or use. Buyer shall be solely responsible for determining appropriateness of the particular Product with respect to Buyer's application, product or system. Buyer shall take application responsibility in all cases.

NEVER USE THE PRODUCT FOR AN APPLICATION INVOLVING SERIOUS RISK TO LIFE OR PROPERTY OR IN LARGE QUANTITIES WITHOUT ENSURING THAT THE SYSTEM AS A WHOLE HAS BEEN DESIGNED TO ADDRESS THE RISKS, AND THAT THE OMRON PRODUCT(S) IS PROPERLY RATED AND INSTALLED FOR THE INTENDED USE WITHIN THE OVERALL EQUIPMENT OR SYSTEM.

## Programmable Products.

Omron Companies shall not be responsible for the user's programming of a programmable Product, or any consequence thereof.

#### Performance Data.

Data presented in Omron Company websites, catalogs and other materials is provided as a guide for the user in determining suitability and does not constitute a warranty. It may represent the result of Omron's test conditions, and the user must correlate it to actual application requirements. Actual performance is subject to the Omron's Warranty and Limitations of Liability.

## Change in Specifications.

Product specifications and accessories may be changed at any time based on improvements and other reasons. It is our practice to change part numbers when published ratings or features are changed, or when significant construction changes are made. However, some specifications of the Product may be changed without any notice. When in doubt, special part numbers may be assigned to fix or establish key specifications for your application. Please consult with your Omron's representative at any time to confirm actual specifications of purchased Product.

<u>Errors and Omissions.</u> <u>Information presented by Omron Companies has been checked and is believed to be accurate; however, no responsibility is accurate.</u> assumed for clerical, typographical or proofreading errors or omissions.

2015.7

In the interest of product improvement, specifications are subject to change without notice.

